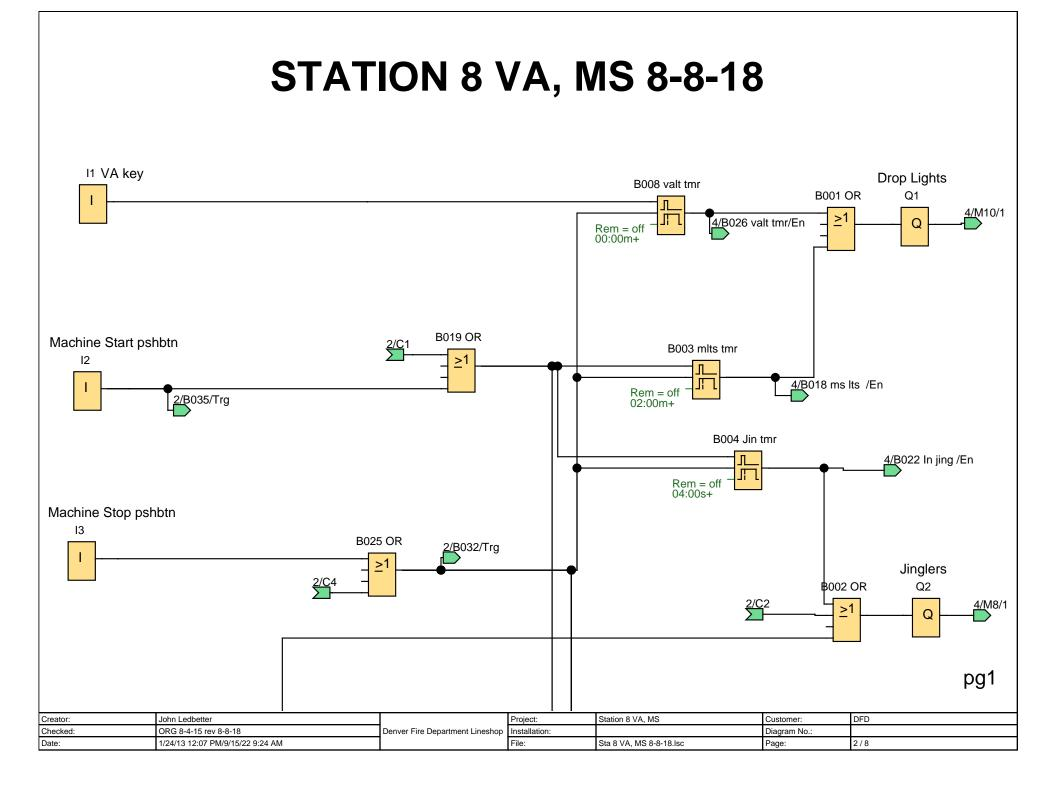
Comment

this is VA, MS with counters,cursors,text, counters are positioned to avoid contact bounce for more accurate counts also counters all have their own timers now, and are not behind any clocks Also relays have been removed that are not being used 8-4-15org, 8-8-18 revised w/ cosmetic changes only

Creator:	John Ledbetter		Project:	roject: Station 8 VA, MS		DFD
Checked:	ORG 8-4-15 rev 8-8-18	Denver Fire Department L	nlestadipation:		Diagram No.:	
Date:	1/24/13 12:07 PM/9/15/22 9:24 AM		File:	Sta 8 VA, MS 8-8-18.lsc	Page:	1/8



STATION 8 VA,MS CURSOR SECTION

Mach Strt pshbtn

С

Mach stop pshbtn

С

Jingler pshbtn

С

Traffic pshbtn

С

C3

C2

C4

1/B019 OR/1

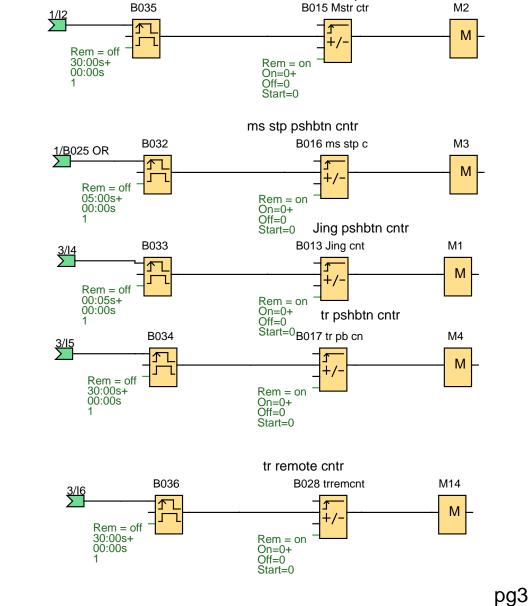
1/B025 OR/4

1/B002 OR/2

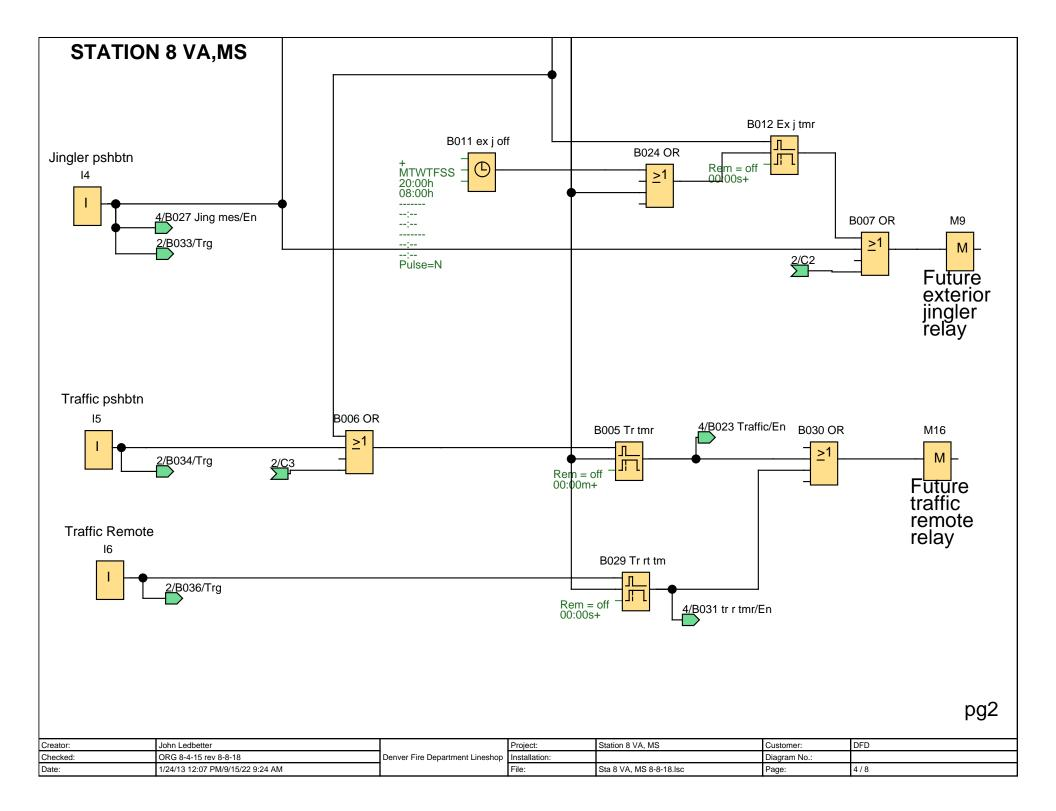
76007 OR/4

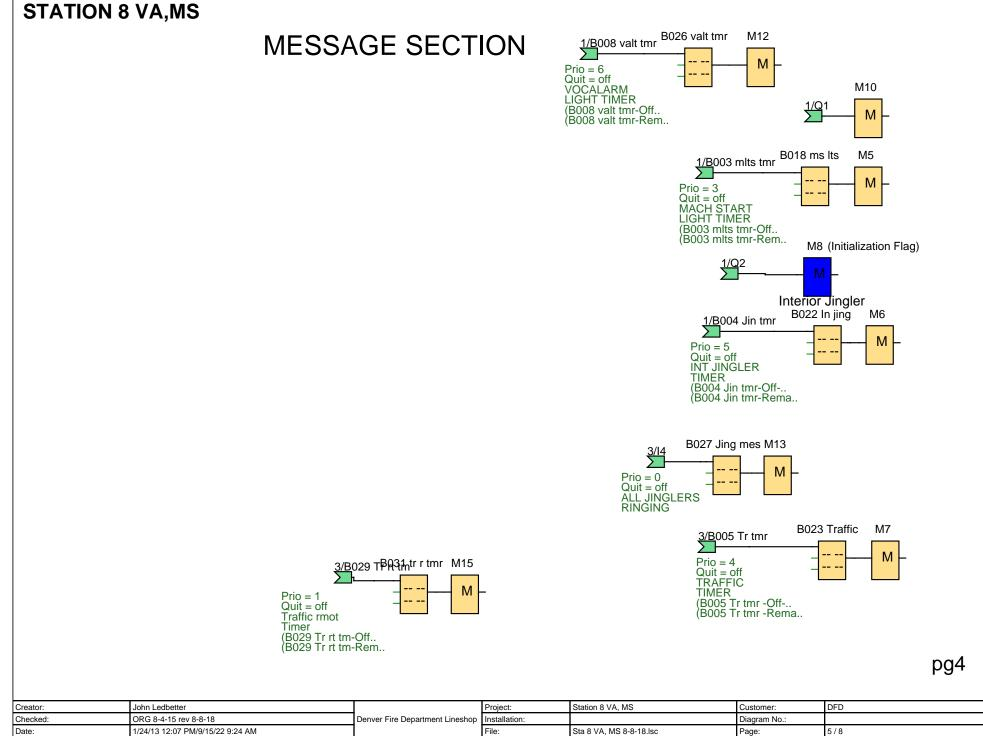
3/B006 OR/4

COUNTING SECTION Mach strt pshbtn cntr



Creator:	John Ledbetter		Project:	Station 8 VA, MS	Customer:	DFD
Checked:	ORG 8-4-15 rev 8-8-18	Denver Fire Department Lineshop	Installation:		Diagram No.:	
Date:	1/24/13 12:07 PM/9/15/22 9:24 AM		File:	Sta 8 VA, MS 8-8-18.lsc	Page:	3/8





eator:	John Ledbetter		Project:	Station 8 VA, MS	Customer:	DFD
necked:	ORG 8-4-15 rev 8-8-18	Denver Fire Department Lineshop	Installation:		Diagram No.:	
ate:	1/24/13 12:07 PM/9/15/22 9:24 AM		File:	Sta 8 VA, MS 8-8-18.lsc	Page:	5/8

Block Num	ber (Type)				Parameter				
B003 mlts tr	nr(Off-delay) :		Rem = off 02:00m+						
B004 Jin tm	r(Off-delay) :	Rem = off 04:00s+							
B005 Tr tmr	(Off-delay) :		Rem = off 00:00m+						
B008 valt tm	r(Off-delay) :				Rem = off 00:00m+				
B011 ex j off	f(Seven-day time switch) :	TWTFSS 20:00h 08:00h Pulse=N							
B012 Ex j tm	nr(Off-delay) :				Rem = off 00:00s+				
B013 Jing ci Jing pshbtn	nt(Up/Down counter) : cntr				Rem = on On=0+ Off=0 Start=0				
B015 Mstr c Mach strt ps	tr(Up/Down counter) : hbtn cntr				Rem = on On=0+ Off=0 Start=0				
B016 ms stp ms stp pshb	e c(Up/Down counter) : tn cntr				Rem = on On=0+ Off=0 Start=0				
B017 tr pb c tr pshbtn cni	n(Up/Down counter) : r				Rem = on On=0+ Off=0 Start=0				
B018 ms lts	(Message texts) :				Prio = 3 Guit = off MACH START LIGHT TIMER (B003 mlts tmr-T)SETTNG (B003 mlts tmr-TRest)LEFT				
B022 In jing Interior Jingl	(Message texts) : er				Prio = 5 Ouit = off INT JINGLER TIMER (B004 Jin tmr-T)SETING (B004 Jin tmr-TRest)LEFT				
B023 Traffic	B023 Traffic(Message texts) :					Prio = 4 Quit = off TRAFFIC TIMER (B005 Tr tmr -T)SETTNG (B005 Tr tmr -TRest)LEFT			
B026 valt tmr(Message texts) :					Prio = 6 Quit = off VOCALARM LIGHT TIMER (B008 valt tmr-T)SETTNG (B008 valt tmr-TRest)LEFT				
B027 Jing mes(Message texts) :					Prio = 0 Quit = off ALL JINGLERS RINGING				
B028 trremc tr remote cn	nt(Up/Down counter) : tr		Rem = on On=0+ Off=0 Start=0						
			Designati	Quertiers 0		Quaterna			
eator:	John Ledbetter		Project:	Station 8	vr, wo	Customer:	DFD		
ecked:	ORG 8-4-15 rev 8-8-18	Denver Fire Department L	nestabliation:			Diagram No.:			

Block Num	ber (Type)			Parameter		
B029 Tr rt tr	m(Off-delay) :			Rem = off 00:00s+		
B031 tr r tm	ır(Message texts) :			Prio = 1, Quit = off Traffic rmot Imer (B029 Tr rt tm-1 (B029 Tr rt tm-1	T)SETTNG Rest)LEFT	
B032(Edge-	-triggered interval time-delay relay) :			Rem = off 05:00s+ 00:00s		
B033(Edge-	-triggered interval time-delay relay) :			Rem = off 00:05s+ 00:00s 1		
B034(Edge	-triggered interval time-delay relay) :			Rem = off 30:00s+ 00:00s		
B035(Edge	-triggered interval time-delay relay) :			Rem = off 30:00s+ 00:00s 1		
B036(Edge	-triggered interval time-delay relay) :			Rem = off 30:00s+ 00:00s		
C1 (Cursor Mach Strt p	key) : shɓtn					
C2 (Cursor Jingler psht	key) : otn					
C3 (Cursor Traffic pshb	key) : tn					
C4 (Cursor Mach stop p	key) : oshbtn					
l1(Input) : VA key						
l2(Input) : Machine St	tart pshbtn					
I3(Input) : Machine S	Stop pshbtn					
l4(Input) : Jingler psht	ptn					
I5(Input) : Traffic psh	btn					
l6(Input) : Traffic Rem	ote					
Q1(Output) Drop Lights	:					
Q2(Output) Jinglers	:					
Creator:	John Ledbetter			Station 8 VA, MS	Customer:	DFD
Checked:	ORG 8-4-15 rev 8-8-18 1/24/13 12:07 PM/9/15/22 9:24 AM	Denver Fire Department L	nlestadipation: File:		Diagram No.:	7/8

Connection		Label					
C1							
C2							
C3							
C4							
11							
12							
13							
14							
15							
16							
M1							
M2							
M3							
M4							
M5							
M6							
M7							
M8		Initialization Flag					
M9							
M10							
M12							
M13							
M14							
M15							
M16							
Q1							
Q2							
Creator:	John L	edbetter	D F F	Project:	Station 8 VA, MS		DFD
Checked: Date:	1/24/1	3-4-15 rev 8-8-18 3 12:07 PM/9/15/22 9:24 AM	Denver Fire Department L	niestadipation: File:	Sta 8 VA, MS 8-8-18.lsc	Diagram No.: Page:	8/8
						-	